

0

 $\circ$ 

**MF** Solids-Handling Pumps

0

0



# Pump Supplier To The World

Flowserve is the driving force in the global industrial pump marketplace. No other pump company in the world has the depth or breadth of expertise in the successful application of pre-engineered, engineered and special purpose pumps and systems.

## **Pumping Solutions**

Flowserve is providing pumping solutions which permit customers to continuously improve productivity, profitability and pumping system reliability.

## Market Focused Customer Support

Product and industry specialists develop effective proposals and solutions directed toward market and customer preferences. They offer technical advice and assistance throughout each stage of the product life cycle, beginning with the inquiry.

## **Dynamic Technologies**

Flowserve is without peer in the development and application of pump technology, including:

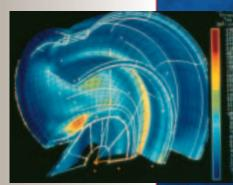
- Hydraulic engineering
- Mechanical design
- Materials science
- Intelligent pumping
- Manufacturing technology

## Broad Product Lines

Flowserve offers a wide range of complementary pump types, from pre-engineered process pumps, to highly engineered and special purpose pumps and systems. Pumps are built to recognized global standards and customer specifications. Pump designs include:

- Single stage process
- Between bearing single stage
- Between bearing
   multistage
- Vertical
- Submersible motor
- Rotary
- Reciprocating
- Nuclear
- · Specialty









# MF Solids-Handling Pumps

Rugged and Efficient Design

Flowserve's MF is an end-suction, side-discharge, mixed-flow, non-clog pump. It is specifically engineered for reliability, low cost and long life in demanding sewage handling services or where solids in suspension are of particular concern. The rugged MF is designed, manufactured and tested in conformance with the Standards of the Hydraulic Institute.



- Flexibility
  - Configurations
  - Motor mounts
  - Nozzle orientation
- Reliability
  - Robust construction
  - Special materials
- Efficiency
  - Broad hydraulic range
  - Reduced power consumption
- Easy maintenance

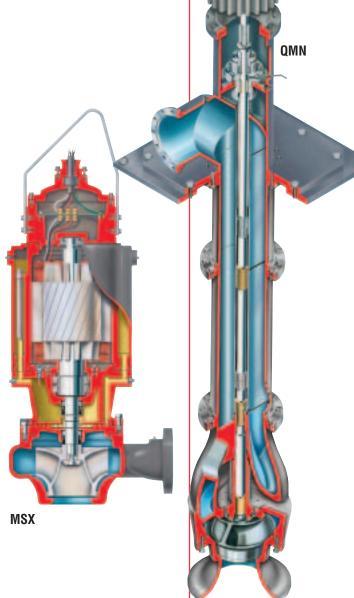
## **Typical Applications**

- Sewage
- Storm water
- Industrial wastes

## Complementary Pump Designs

Depending upon application requirements, Flowserve can also provide these pump designs:

- Dry-pit solids-handling
- Vertical, wet-pit
- Submersible non-clog





# MF Solids-Handling Pumps

The MF reflects Flowserve's leadership and reputation in the design and manufacture of sewage and solids-handling pumps. Renowned for reliability, these rugged pumps offer extraordinary flexibility and cost efficiency. Versatile performers, medium-capacity MF pumps can be found throughout the collection-treatment-effluent municipal cycle and in industrial waste services.

## **Operating Parameters**

- Flows from 45 m<sup>3</sup>/h (200 gpm) to 2275 m<sup>3</sup>/h (10 000 gpm)
- Heads to 90 m (300 ft)
  Sizes 80 mm (3 in) to 400 mm (16 in)

**Carbon Steel Shaft** with oversized dimensions is robust and rigid, significantly extending shaft and packing-seal life

#### Replaceable Shaft Sleeve,

made of stainless steel, is keyed to the shaft and sealed to prevent leakage between the shaft and sleeve. Protects more expensive shaft from wear and corrosion

**Robust Construction** with all wetted parts made of ASTM A278 CL30 cast iron. Suction and discharge flanges are rated to ANSI Class 125

**Casing** is one-piece volute type with back pullout design and handhole to facilitate maintenance



*Suction Elbow* is standard on vertical models; eccentric suction nozzle is available on horizontal models. Handhole access for inspection and cleaning is standard. Chrome steel wear rings are available

**Non-Clog Impeller** is key locked to the shaft to prevent loosening by torque from forward or reverse rotation. Chrome steel wear rings are available

**Stuffing Box** readily accommodates packing or mechanical seals per customer preference

#### Ball or Tapered Roller

**Bearings** (grease lubricated) firmly support the shaft, virtually eliminate axial and radial thrust loads and are designed for a minimum of 40 000 hours B10 life

### Bearing Housing With Integral Jacking Bolts

permits axial adjustment of optional wear rings by the use of a shim pack between the bearing housing and back head

## Design Features Flexibility

- Horizontal and vertical models
- Variety of mounting arrangements
- Variety of nozzle positions to suit most piping arrangements without special or costly modifications
- Direct or independent motor mounting

## Reliability

- Minimal shaft deflection with oversized shaft and reduced overhang virtually eliminating shaft failure and increasing packing or seal life
- Conservative bearing design arranged to eliminate all radial and axial play
- Hardened chrome steel shaft sleeve standard
- Supports to minimize vibration assure rigidity

## Efficiency

- Maximum solids-handling capabilities
- Wide range of efficient operation and reduced power consumption



## Ease of Maintenance

- Easy access to seal chamber through large openings in the bearing housing support
- Removable gland for easy packing adjustment or replacement
- Stuffing box arranged for either grease or water seal
- Wide variety of mechanical seal options
- Back pullout of entire rotating assembly without disturbing the casing or suction and discharge piping
- Readily accessible lubrication points in bearing housing



Technical Data and Options

## **Available Options**

- Chrome steel wear rings of varying hardness
- 316SS or hardened shaft sleeves
- Single, double, cartridge or split mechanical seals
- Bronze, nickel, cast iron or stainless steel castings
- Paint systems
- Baseplates
- Testing
  - Performance
  - Hydrostatic
  - Variable speed
- Coupling type
- Coupling guard

Configurations

**Vertical with Motor Mounted** 

on Separate Floor

MFV

## Materials of Construction

Port	Standard Fitted	Optional Material
Casing	Cast Iron	1 1/2% Ni. Cast Iron Ductile Iron
Impeller	Cast Iron	1 1/2% Ni. Cast Iron
		Bronze 11-14% Chr. Stl.
Impeller Wearing Ring	None	11-14% Chr. Stl. 250-300 BHN
Casing Wearing Ring	None	15-18% Chr. Stl. 300-350 BHN
Gland	Bronze	-
Shaft	Carbon Steel	Low Alloy Steel
Shaft Sleeve	11-14% Chr. Stl. 325-400 BHN	450-500 BHN
Line Bearing	Ball or Tapered Roller	-
Thrust Bearing	Ball or Tapered Roller	-
Stuffing Box Head	Cast Iron	1 1/2% Ni. Cast Iron Ductile Iron
Suction Head or Elbow	Cast Iron	1 1/2% Ni. Cast Iron Ductile Iron
Seal Cage	PTFE	Bronze
Packing	Non-Asbestos	Mechanical Seals
Adjusting Shims	Plastic	-
Grease Fittings	Alemite	-
Coupling	All Metal Flexible	Refer to Factory
Horizontal Baseplates	Fabricated Steel	—
Vertical Motor Pedestal	Fabricated Steel	-

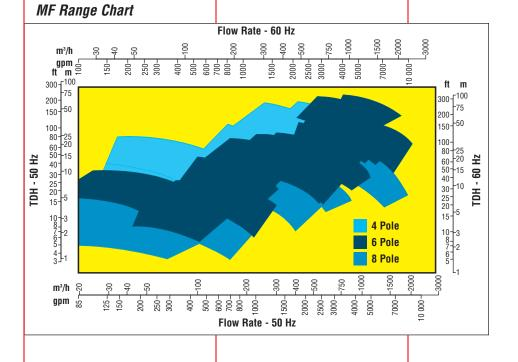
MF



**Horizontal End-Suction** 

MFC

Vertical with Direct Connected Motor





## Global Service and Technical Support

## Advanced Technologies

Few if any pump companies can match Flowserve's capabilities in hydraulic and mechanical design or in materials engineering. These capabilities include:

- Computational fluid dynamics
- Flow visualization
- Cavitation studies
- Efficiency optimization
- Finite element analysis
- Rapid prototyping
- Captive high nickel alloy and light reactive alloy foundries
- Non-metallic materials
   processing and manufacturing

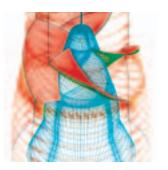





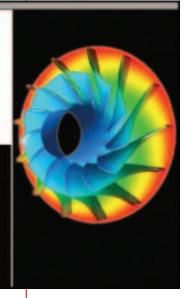
## Service and Repair Group

Flowserve's Service and Repair Group is dedicated to maximizing equipment performance and reliability-centered maintenance programs. Pump related services include:

- Startup and commissioning
- Diagnostics and prognostics
- Routine and repair
   maintenance
- ANSI and ISO power end exchange program
- Re-rates, upgrades and retrofits
- Spare parts inventory and management programs
- Training









## Pump Improvement Engineering Services

Flowserve is committed to helping customers obtain the best possible return on their pump equipment investment. Engineering assistance and technological solutions for pumping problems are readily available. These services include:

- Field performance testing
- Vibration analysis
- Design analysis and root-cause problem solving
- Material improvements
- Pump and system audit
- Advanced technology solutions
- PumpTrac<sup>™</sup> remote pump monitoring and diagnostic services
- Instruction manual updates
- Training courses

Flowserve... Supporting Our Customers With The World's Leading Pump Brands



# Jeumont-Schneider™

#### USA and Canada

Flowserve Corporation Pump Division Millennium Center 222 Las Colinas Blvd., 15th Floor Irving, Texas 75039-5421 USA Telephone: 1 972 443 6500 Telefax: 1 972 443 6800

## Europe, Middle East, Africa

Worthington S.P.A. Flowserve Corporation Via Rossini 90/92 20033 Desio (Milan), Italy Telephone: 39 0362 6121 Telefax: 39 0362 303396



**Pump Division** 

Your local Flowserve representative:

To find your local Flowserve representative please use the Sales Support Locator System found at www.flowserve.com

Or call toll free: 1 800 728 PUMP

#### Latin America and Caribbean

Flowserve Corporation Pump Division 6840 Wynnwood Lane Houston, Texas 77008 USA Telephone: 1 713 803 4434 Telefax: 1 713 803 4497

#### Asia Pacific

Flowserve Pte. Ltd. Pump Division 200 Pandan Loop #06-03/04 Pantech 21 Singapore 128388 Telephone: 65 6775 3003 Telefax: 65 6779 4607